Jadeite–K-feldspar rocks and jadeitites from northwest Turkey

Aral I. Okay

İTÜ, Maden Fakültesi, Jeoloji Bölümü, Ayazağa 80624, İstanbul, Turkey

Abstract

Blueschist-facies rocks with jadeite-K-feldspar-lawsonite paragenesis occur as exotic blocks in Miocene debris flows in the blueschist belt of northwest Turkey. The jadeite-K-feldspar rocks have a very fine grain size and although recrystallized locally retain a relict porphyritic volcanic texture. The former nepheline microphenocrysts, recognized from their characteristic shapes, are pseudomorphed by jadeite and K-feldspar, while the relict magmatic aegirine has rims of jadeite. The matrix of the rock consists of very fine-grained aggregates of jadeite, K-feldspar and lawsonite. In some blocks, jadeite makes up >60% of the mode. Jadeite, K-feldspar and lawsonite in the blocks are essentially pure end-member in composition. P-T estimates for these rocks are 8 ± 2 kbar and $300 \pm 50^{\circ}$ C. The preserved volcanic texture, relict aegirine and the bulk rock composition indicate that these rocks represent metamorphosed phonolites. The paragenesis in these rocks shows that jadeite-K-feldspar is a stable mineral pair in blueschist-facies P-T conditions.

KEYWORDS: jadeite, K-feldspar, lawsonite, jadeitite, blueschist, Turkey.

Introduction

THE paragenesis jadeite + K-feldspar is not recorded from blueschist-facies rocks. In the eclogite-facies it is reported from metamorphosed acidic magmatic rocks from the Western Alps (Lefèvre and Michard, 1965; Saliot, 1979; Compagnoni and Maffeo, 1973; Biino and Compagnoni, 1992) and from New Caledonia (Black et al., 1988). Compagnoni and Maffeo (1973) and Biino and Compagnoni (1992) regard K-feldspar in eclogite-facies metagranites as a metastable relic from the igneous parent and inherently unstable in the eclogite facies. Here, I describe jadeite-K-feldspar rocks from blueschist-facies metaphonolites from northwest Turkey. In some of these rocks, jadeite comprises >60 modal per cent, justifying the title jadeitite. Like jadeitites from Burma (Lacroix, 1930) and Guatemala (Harlow, 1994), the jadeite-K-feldspar rocks from northwest Turkey are commercially utilized and exported as jades. However, unlike these classical jadeitites, which occur as blocks in serpentinite and have a largely metasomatic origin, jadeite-K-feldspar rocks from northwest Turkey are found as blocks in the Miocene debris flows and represent metamorphosed phonolites.

The jadeite-K-feldspar rocks occur in the western part of the Tavşanlı Zone of northwest Turkey. The

Mineralogical Magazine, December 1997, Vol. 61, pp. 835–843 © Copyright the Mineralogical Society

Tavşanlı Zone is a 50–60 km wide and 300 km long tectonic belt of blueschist, volcano-sedimentary complex and ophiolite (Okay, 1984). Blueschists represent a coherent continental margin to platform sequence of metapelites, metapsammites, marbles, metabasites and metacherts. The depositional age of the protoliths to the blueschists is probably Paleozoic to Mesozoic, while the age of metamorphism, based on Ar/Ar laser probe dating, is Late Cretaceous (Okay and Kelley, 1994; Harris et al., 1994). The blueschists are tectonically overlain by a Cretaceous volcano-sedimentary complex and large peridotite slabs. The volcano-sedimentary complex consists of mafic volcanic and volcanoclastic rocks, radiolarian cherts, pelagic shales and serpentinites, and represents a Cretaceous oceanic accretionary complex. Blueschists, the accretionary complex and peridotite are unconformably overlain by Miocene terrigenous sedimentary and volcanic rocks.

Geological setting

Jadeite-K-feldspar rocks occur in the Bektaşlar region, west of the town of Harmancik and 60 km south of Bursa (Fig. 1). The area shows the typical tectonostratigraphy of the Tavşanlı Zone with coherent blueschists at the base, tectonically overlain

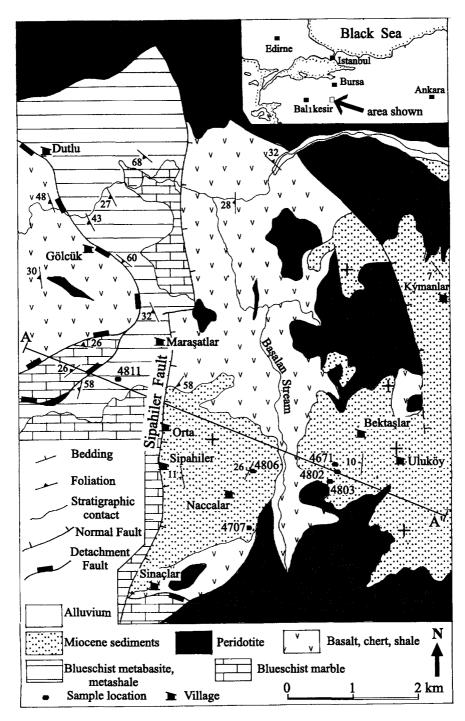


FIG. 1. Geological map of the Bektaşlar region, northwest Turkey. Locations of the analysed samples are shown. The inset shows the regional setting of the area studied.

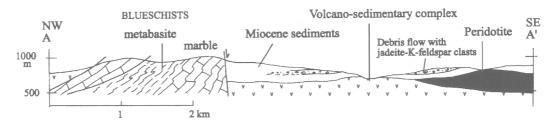


FIG. 2. Geological cross-section of the Bektaşlar region. For location of the cross-section see Fig. 1. The thickness of the Miocene debris flow is greatly exaggerated for clarity.

by the volcano-sedimentary complex and peridotite slabs (Figs. 1, 2). Miocene terrigeneous deposits lie unconformably over the older units. Blueschists in the region are made up of white massive marbles overlain by metabasites with some metashales (Fig. 1). The volcano-sedimentary complex consists predominantly of mafic volcanic and volcaniclastic rocks (>70%) with minor radiolarian chert, pelagic shale and serpentinite. It is cut by large number of shear zones and forms an imbricate thrust stack. The peridotite lies with a sharp, low-angle fault contact over both the blueschists and the accretionary complex (Figs 1, 2). It is made up of harzburgite with dunite bands and chromite lenses.

Jadeite-K-feldspar rocks are found as exotic blocks in the Miocene sedimentary sequence. The Miocene rocks in the region consist of mainly lacustrine marl, sandstone and shale. They have been dated palaeontologically as Middle Miocene (Kavuşan, 1984). Below subhorizontally bedded, undisturbed Miocene lacustrine marls, there is a ~6 m thick, poorly cemented, chaotic breccia horizon well exposed along a road section (Fig. 3). The breccia layer consists of very poorly sorted, matrix supported blocks of blueschist, peridotite, marble and jadeite-K-feldspar rock in a mudstone/sandstone matrix. The size of the clasts ranges from 3 m down to a few mm with jadeite-K-feldspar rocks forming the largest blocks (Fig. 3). The very poor sorting and chaotic mixing of the blocks, and lack of internal layering, suggest that the breccias represent debris flows. Jadeite-K-feldspar, blueschist, marble and peridotite clasts, from the same or an overlying debris flow, occur as loose or half-buried boulders in the fields covering several hundred square meters on either side of the Başalan stream (Fig. 1). The farmers have carried most of these blocks to the margins of their fields and have used them to make stone walls. All the exported jadeite-K-feldspar rocks come from these stone walls or from the boulders in the fields.

Two lines of evidence indicate that the debris flow, and hence the jadeite-K-feldspar blocks, came from west of the Sipahiler fault, a major north-trending normal fault, which forms the contact between the Miocene rocks and the blueschists (Figs 1, 2). First, all the different block rock types, with the exception of jadeite-K-feldspar rocks, can be identified in the region west of the Sipahiler fault, whereas the blueschists are not exposed to the east of the fault (Figs 1 & 2). Second, the breccias are restricted to within 3 km of the Sipahiler fault and are not reported from the extensive Miocene deposits from farther east. The debris flows may have been triggered by Miocene earthquake activity along the Sipahiler fault. Similar earthquake-generated debris flows have been described from active faults (e.g., Keller, 1986). However, a careful search for in situ jadeite-K-feldspar rocks to the west of the Sipahiler fault was fruitless, suggesting that such rocks are completely eroded.




FIG. 3. Field photograph of the Miocene debris flow. The white blocks in the centre are the jadeite-K-feldspar rocks. Note the hammer below centre for scale.

Petrology and mineral chemistry

The jadeite-K-feldspar rocks form very tough, white, pale green to purple rocks with a very fine-grained, homogeneous texture. Samples from 34 individual blocks were petrographically examined. They consist of jadeite, K-feldspar, lawsonite and aegirine, which comprise >80 % of the mode (Table 1) with very minor quartz, monazite, phengite and secondary sericite. The non-foliated, fine-grained texture of these rocks is largely inherited from the volcanic protolith. This is beautifully illustrated in Fig. 4a, where former nepheline microphenocrysts, recognized from their square and hexagonal shapes, are set in a groundmass of jadeite and very-fine grained aggregates (<0.02 mm) of K-feldspar. Nepheline is also pseudomorphed by jadeite and cryptocrytalline aggregates of K-feldspar. Reddish brown to green aegirine is the sole surviving magmatic mineral. Another common, granular variety of the jadeite-K-feldspar rock consists of 1 mm large aegirine crystals partially and topotactically replaced by jadeite set in a matrix of jadeite and cryptocrystalline aggregates of K-feldspar (Fig. 4b). A similar texture involving overgrowth of aluminous sodic pyroxene on aegirine has recently been described from metamorphosed nepheline-syenites from Malawi (Woolley et al., 1996). Albite occurs in one sample as small interstitial crystals with jadeite and bundleshaped, curved aegirine crystals (Fig. 4c). Albite and jadeite are closely associated with no apparent reaction textures (Fig. 4c), suggesting that they form a stable mineral pair. Lawsonite is generally a minor phase and occurs together with K-feldspar aggregates (Fig. 4d). In some samples it is pseudomorphous after the rare plagioclase microphenocrysts. Quartz forms rare and isolated patches of relatively coarse-grained crystal aggregates (0.3-0.4 mm) and is also found in veins along with lawsonite. It does not occur in the matrix with jadeite, K-feldspar or albite. Brownish phengite is a rare interstitial mineral and has probably formed at the expense of the volcanic glass. Late stage alteration is minor and is represented by the partial sericitization of K-feldspar.

The *in situ* blueschists from the Bektaşlar region consist largely of metabasites with sodic amphibole + lawsonite + sodic pyroxene + chlorite + phengite mineral paragenesis, similar to those described from farther east in the Tavşanlı region (Okay, 1980). Jadeitites were found only in one locality as ~50 cm boulders; they may represent rare, metamorphosed rhyolite flows. The jadeitite consists of interlocking aggregates of jadeite with interstitial quartz (Fig. 5, sample 4811A, Table 1), and is texturally and mineralogically different from the jadeite-K-feldspar rocks from the Miocene debris flows.

The volcanosedimentary sequence in the region shows an incipient blueschist metamorphism. The mafic volcanic and volcanoclastic rocks retain their magmatic textures. However, augite is commonly rimmed and veined by sodic pyroxene, and plagioclase is replaced by albite \pm lawsonite (Okay, 1982).

Eight jadeite-K-feldspar and jadeitite samples were analysed using an SX-50 Cameca electron microprobe in the Université Paris 6. One jadeitite sample (4811A) comes from the west of the Sipahiler fault, the other samples are collected from the Miocene debris flows; one of them (4806C) is from the lower debris flow horizon, while the rest are from boulders belonging to the upper horizon (Fig. 1). The

Sample	4671A	4707I	4802E	4802F	4802I	4803A	4803D	4806C	4811A
Jadeite	34	35	39	62	65	74	38	48	85
Aegirine	_	17	9	_	2	4	_	22	
K-feldspar	42	21	43	26	7	6	39	_	-
Lawsonite	21		2	3	5	1	18	6	2
Albite	_		_	-	-	-		21	_
Phengite	_		_	tr.	_	_	_	3	-
Sericite	_	27	4	5	19	8	-	_	_
Ouartz	3 _{v,m}	_	3 _m	3 _m	2_{v}	7 _m	5 _{v,m}	_	13 _m
Monazite	tr.	tr.	tr.	_	_	tr.	tr.	_	_
Piemontite		_	tr.	_	_	_			_
Magnetite	_		_	tr.	-	-		_	tr.
U	100	100	100	100	100	100	100	100	100

TABLE 1. Estimated modal amounts of the analysed samples

tr., trace (<0.5 %); v, vein mineral; m, matrix mineral




FIG. 4. Plane polarized photomicrographs of the jadeite-K-feldspar rocks. (a) Relict magmatic aegirine (ae) associated with K-feldspar (k) and jadeite (jd). Notice the square and hexagonal shape of the former nepheline microphenocrysts (sample 4802E). (b) Prismatic aegirine (ae) topotactically replaced by jadeite (jd) associated with K-feldspar (k) and jadeite (jd) (sample 4707I). (c) Bundles of curved aegirine crystals (ae) set on a fine-grained matrix of jadeite and albite. Notice the regular jadeite-albite grain boundaries suggesting that they form an equilibrium pair. Aegirine is topotactically replaced by jadeite (sample 4806C). (d) Fine-grained, brownish pink aggregates of jadeite (jd) associated with lawsonite (lw) and K-feldspar (k) (sample 4671A).




FIG. 5. Photomicrograph of jadeitite with interlocking prismatic grains of jadeite (jd) and interstitial quartz (q) (sample 4811A).

operating conditions for the microprobe were 15 kV accelerating voltage, 15 nA beam current and 10 μ m beam size. Representative mineral compositions are given in Table 2. The structural formula of jadeite was calculated on the basis of six oxygens; the jadeite end-member was taken to be equal to Al^{vi}, aegirine to Na-Al^{vi}, and the rest was assigned to augite. The structural formula of aegirine was calculated on the basis of four cations, with the same end-member calculation as in jadeite.

Jadeite occurs as individual crystals in the matrix, and as rims on aegirine. In both modes of occurrence it contains >90% jadeite end-member and many crystals are essentially pure end-member jadeite (Table 2). The striking pink colour of many jadeite-K-feldspar rocks comes from jadeite, which is commonly pale brownish pink in thin-section. The origin of the colour of jadeite is unclear but may be related to the trace elements in the mineral (cf.

0												P	I. I.	UI		I														
	Albite 4806C 176	68.41	0.00	19.80	0.03	0.08	0.06	0.09	0.01	11.51	0.59	100.58		o	a oxy.	2.980	1.017		0.000	0.001	0.003		0.004	0.003	0.001	0.972	0.033	5.013		
	iica 4806C 168	50.12	0.11	24.61	0.00	4.43	2.37	0.80	0.24	0.00	10.70	93.37		11	11 UXY.	404.c	150.0	1.478	0.006	0.000		0.256	0.244	0.047	0.018	0.000	0.944	6.993		
	K-mica 4803A 43 31	47.81	0.00	31.65	0.00	1.36	1.67	0.88	0.03	0.00	11.41	94.81		11	11 UXY.	C77.C	0.777	1.737	0.000	0.000		0.077	0.167	0.050	0.002	0.000	0.981	7.014		
	a 4806C	38.03	0.10	32.26	0.00	0.54	0.01	0.06	17.32	0.01	0.00	88.32		0	0 UXY.	166.1		1.997	0.004	0.000	0.024		0.001	0.003	0.974	0.001	0.000	5.001		
	Lawsonite 4803D 135	38.05	0.00	31.75	0.00	0.29	0.00	0.37	17.34	0.00	0.01	87.80		0	0 UXY.	110.2		1.9/8	0.000	0.000	0.013		0.000	0.017	0.982	0.000	0.001	5.000		
	4671A 153	38.40	0.00	31.96	0.04	0.15	0.00	0.04	17.58	0.03	0.03	88.22		0 0000	0 UAY.	010.2	0000	1.9/8	0.000	0.002	0.007		0.000	0.002	0.989	0.003	0.002	4.997		
	r 4803D 121	64.36	0.00	18.37	0.02	0.13	0.00	0.04	0.00	0.07	17.09	100.08		9 OVU	0 UAY.	1007	c00.1		0.000	0.001	0.005		0.000	0.002	0.000	0.006	1.012	5.018		
	K-feldspar 47071 168	64.87	0.01	18.31	0.00	0.06	0.03	0.01	0.00	0.09	16.71	100.08		2 000	2 000 S		0.YYO		0.000	0.000	0.002		0.002	0.000	0.000	0.008	0.986	4.997		
	4671A 141	64.57	0.00	18.49	0.03	0.00	0.00	0.16	0.00	0.05	16.77	100.07	tions	8 000	2 000 C	0101	1.010		0.000	0.001	0.000		0.000	0.006	0.000	0.005	0.991	5.002		
-	Aegirine 47071 198	52.50	0.12	0.91	0.00	29.04	0.08	0.43	2.03	12.43	0.09	97.63	ns cat = cations		2 002	700.7	0.011	0.041	0.003	0.003	0.878	0.048	0.005	0.014	0.083	0.919	0.004	4.001	0.041 0.878	0.081
	4806C 175	59.28	0.00	25.52	0.03	0.18	0.00	0.08	0.23	15.08	0.05	100.45	= OXVØENS	y ovv	1 900	1000	100.0	266.0	0.000	0.001		0.005	0.000	0.002	0.008	0.986	0.002	3.997	0.000 0.000	0.008
	Jadeite 71 4803D 6 123	58.97	0.00	23.84	0.08	2.00	0.03	0.07	0.50	14.78	0.00	100.28	d on: oxv	é oxo	2 000	70077	0000	00000	0.000	0.002	0.042	0.015	0.001	0.002	0.018	0.972	0.000	3.993	0.938 0.034	0.028
	Jad 4707I 166	59.66	0.05	25.66	0.08	0.25	0.01	0.08	0.32	14.81	0.05	100.96	ions base	6 oxv	2 000	0000	00000	+66.0	100.0	0.002		0.007	0.000	0.002	0.011	0.963	0.002	3.984	0.994 0.000	0.006
	4671A 147	58.72	0.01	22.94	0.06	2.60	0.05	0.09	0.66	14.67	0.09	98.66	recalculat	y oxv	2 002		0.000	0.000	0.000	0.002	0.024	0.020	0.002	0.003	0.024	0.971	0.004	3.999	0.917 0.054	0.029
	Sample	SiO ₂	TiO_2	Al_2O_3	Cr_2O_3	FeO	MgO	MnO	CaO	Na_2O	K_2O	Total	Formula recalculations based on: ox		Si	Ali	iv: A	ξ.	Ξ.	Ľ,	j- J- J-	Fe	ВД	Mn	Ca	Na	X	Total	jadeite aegirine	augite

TABLE 2. Representative mineral compositions from the jadeite-K-feldspar rocks

840

A. I. OKAY

Table 3). Aegirine has >90% aegirine end-member; pyroxenes with intermediate jadeite contents appear not to have formed during the HP/LT metamorphism. K-feldspar always forms cryptocrytalline aggregates. Compositionally it is also very pure with very minor (1%) albite and anorthite components (Table 2). Albite and lawsonite are also close to their ideal endmember compositions (Table 2). The composition of the sericitic white micas with low Si pfu (per formula unit) (Table 2) indicates that, in contrast to the phengite with 3.45 Si pfu, they have formed during the low-pressure alteration of K-feldspar.

Pressure-temperature conditions of metamorphism

The critical blueschist-facies mineral assemblage in the jadeite-K-feldspar rocks is jadeite + K-feldspar \pm lawsonite \pm albite. The jadeite + albite paragenesis constrains the metamorphic pressure between 5 and 9 kbar at 300°C on the basis of the reactions (Fig. 6):

> albite = jadeite + quartz jadeite = nepheline + albite

In the presence of H_2O the estimate for the minimum pressure increases to 6 kbar based on the reaction (Manghnani, 1970):

jadeite + H_2O = analcite

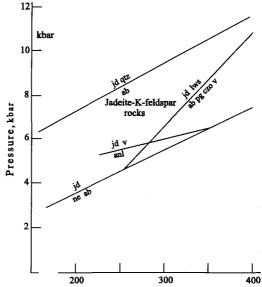
The Si content of the phengite, ~3.45 pfu (Table 2), gives a minimum pressure estimate of 9 kbar at 300°C, based on the experimentally calibrated phengite barometer of Massone and Schreyer (1987). Estimates of metamorphic temperature are more uncertain and depend on the H₂O activity. The very fine-grained texture of the jadeite–K-feldspar rocks may be indicative of dry recrystallization. However, the quartz + lawsonite veins and the presence of lawsonite in the matrix indicates that at least some H₂O was available during the HP/LT metamorphism. For unit H₂O activity, the jadeite + lawsonite assemblage indicates temperatures <400°C, based on the reaction (Fig. 6):

The very fine grain-size, and lack of retrograde reactions such as the albitization of jadeite suggests lower temperatures, probably ~300°C. A reasonable estimate for the P-T conditions of the jadeite-K-feldspar rocks is 8 ± 2 kbar and 300 ± 50 °C.

In contrast to the jadeite-K-feldspar rocks, the stable jadeite + quartz assemblage from the jadeitite from the west of the Sipahiler fault indicates that the pressure of metamorphism for this jadeitite and associated metabasites was above the stability of

TABLE 3. Major and trace element analyses of a jadeite-K-feldspar rock (4802F)

	wt.%		ppm
SiO ₂	59.44	v	2
TiO ₂	0.02	Cr	0
Al ₂ O ₃	21.78	Co	87
Fe_2O_3	1.95	Ni	16
FeO	0.03	Cu	5
MgO	0.20	Zn	221
MnO	0.27	Ga	64
CaO	0.91	Rb	67
Na ₂ O	7.62	Sr	63
K ₂ Ō	5.19	Y	60
P_2O_5	0.08	Zr	1592
H_2O^+	1.21	Nb	578
$\tilde{H_2O^-}$	0.14	Sn	7
CÕ₂	0.22	Ba	120
Total	99.06	Pb	11



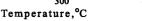


FIG. 6. Pressure-temperature diagram showing equilibria relevant to the estimation of the P-T conditions of the jadeite-K-feldspar rocks from northwest Turkey. The equilibria were calculated using the THERMOCALC of Holland and Powell (1990) except the analcite equilbrium, which is after Manghnani (1970). Mineral abbreviations are: ab, albite; anl, analcite; czo, clinozoisite; jd, jadeite; lws, lawsonite; ne, nepheline; pg, paragonite; qtz, quartz; v, H₂O.

841

albite, which is >12 kbar at 400°C (Fig. 6). Blueschist metapelites with metre-thick layers of jadeitite of quartz, jadeite and phengite, interpreted as metamorphosed acidic flows, occur 30 km to the northwest of the Bektaşlar region (Okay and Kelley, 1994). Equilibrium between glaucophane, chloritoid and jadeite in these sodic metapelites indicates blueschist-facies P-T conditions of 20 ± 2 kbar and $430 \pm 30^{\circ}$ C (Okay and Kelley, 1994). The *in* situ blueschists in the Bektaşlar region form the eastward continuation of the same metamorphic belt and similar P-T conditions may be assumed for the jadeitites and metabasites in the Bektaşlar area.

In terms of metamorphic grade the jadeite-K-feldspar rocks are intermediate between the regional blueschists and the volcanosedimentary sequence. It is possible that they have have formed a discrete tectonic slice between these two units (cf. Figs 1, 2), which was completely eroded during the Miocene.

Discussion and conclusions

The protoliths to the jadeitites must have been very fine-grained, silica-undersaturated, alkaline volcanic rocks. A whole rock XRF-analysis of a jadeite–K-feldspar rock is given in Table 3. SiO₂, Al₂O₃, Na₂O and K₂O comprise >94 wt.% of the rock. In terms of major and trace element chemistry the rock is a phonolite (e.g. Le Maitre, 1976; Cox *et al.*, 1979). The geochemistry and petrography of the rock suggests that it must have initially consisted mainly of aegirine, nepheline and sanidine/anorthoclase. The following metamorphic reactions are inferred:

sanidine/anorthoclase + $H_2O = K$ -feldspar + jadeite + lawsonite + quartz

nepheline + quartz = jadeite + K-feldspar

The initial K-feldspar must have been sanidine or anorthoclase. The recrystallization of K-feldspar to cryptocrytalline aggregates may have been due to conversion of sanidine to microcline. The close association of K-feldspar, jadeite and lawsonite (cf. Fig. 4) indicates that this mineral paragenesis is stable in blueschist-facies conditions. The rarity of Kfeldspar in blueschist-facies rocks is due to the unusual rock compositions required to form this mineral. Unlike albite, K-feldspar is stable at crustal temperatures up to 25 kbar (Seki and Kennedy, 1964; Huang and Wyllie, 1974), when it reacts with H₂O to form K-feldspar-hydrate.

In situ blueschist-facies metaphonolites are not known from the Tavşanlı Zone and are apparently unrecorded from blueschist-facies rocks worldwide. Phonolites with their high alkali and Al contents are volcanic rocks restricted to the continental crust. That they are metamorphosed in blueschist facies, is one more example that blueschist metamorphism is not restricted to oceanic subduction zones but occurs commonly during the continental subduction.

Acknowledgements

This work was supported by TÜBİTAK 227/G and TÜBİTAK-Glotek grants. The microprobe work was conducted, while I was a guest in Ecole Normale Superieure in Paris, for which I thank Christian Chopin. I thank John Clemens for a thorough review, T. Fockenberg for the XRF analyses, G.E. Harlow for drawing my attention to these rocks, and S. Kırıkoğlu for help in locating the jadeite–K-feldspar rocks in northwest Turkey.

References

- Biino, G.G. and Compagnoni, R. (1992) Very-high pressure metamorphism of the Brossasco coronite metagranite, southern Dora Maira Massif, Western Alps. Schweiz. Mineral. Petrogr. Mitt., 72, 347-63.
- Black, P. M., Brothers, R.N. and Yokoyama, K. (1988) Mineral parageneses in eclogite-facies metaacites in northern New Caledonia. In *Eclogites and Eclogite-Facies Rocks* (D.C. Smith, ed.), Elsevier, 271-89.
- Compagnoni, R. and Maffeo, B. (1973) Jadeite-bearing metagranites l.s. and related rocks in Mount Mucrone area (Sesia-Lanzo Zone, Western Italian Alps). Schweiz. Min. Petr. Mitt., 53, 355-78.
- Cox, K.G., Bell, J.D. and Pankhurst, R.J. (1979) The Interpretation of Igneous Rocks. George Allen & Unwin, 450pp.
- Harlow, G. E. (1994) Jadeitites, albitites and related rocks from the Matagua Fault Zone, Guatemala. J. Metam. Geol., 12, 49-68.
- Harris, N.B.W., Kelley, S.P. and Okay, A.I. (1994) Postcollisional magmatism and tectonics in northwest Anatolia. *Contrib. Mineral. Petrol.*, 117, 241-52.
- Holland, T.J.B. and Powell, R. (1990) An enlarged and updated internally consistent thermodynamic dataset with uncertainties and correlations: the system K₂O-Na₂O-CaO-MgO-MnO-FeO-Fe₂O₃-Al₂O₃-TiO₂-SiO₂-C-H₂O-O₂. J. Metam. Geol., 8, 89-124.
- Huang, W.L. and Wyllie, P. (1974) Melting relations of muscovite with quartz and sanidine in the K₂O-Al₂O₃-SiO₂-H₂O system to 30 kbars and an outline of paragonite melting relations. *Amer. J. Sci.*, 274, 378-95.
- Kavuşan, G. (1984) Geologie der Jungtertiären Braunkohlenbecken von Burmu-Civili-Sagırlar, Harmancık und Keles (nordwest-Anatolien). Ph.D. thesis, Universität Bonn, Germany, 159 pp.
- Keller, E.A. (1986) Investigation of active tectonics: Use of surficial earth processes. In *Active Tectonics*, National Academy Press, Washington D.C., 136–47.
- Lacroix, M. A. (1930) La jadéite de Birmanie: les roches

qu'elle constitue ou qui l'accompagnent. Composition et origine. Bull. Soc. franç. Minéral., 53, 216-54.

- Lefèvre, R. and Michard, A. (1965) La jadéite dans le métamorphisme alpin, à propos des gisements de type nouveau, de la bande d'Acceglio (Alpes cottiennes, Italie). Bull. Soc. franç. Minéral. Cristallogr., 38, 664-77.
- Le Maitre, R.W. (1976) The chemical variability of some common igneous rocks. J. Petrol., 17, 589-637.
- Manghnani, M.H. (1970) Analcime-jadeite phase boundary. Physics Earth Planet. Inter., 3, 456-61.
- Massonne, H-J. and Schreyer, W. (1987) Phengite geobarometry based on the limiting assemblage with K-feldspar, phlogopite, and quartz. Contrib. Mineral. Petrol., 96, 212-24.
- Okay, A.I. (1980) Mineralogy, petrology and phase relations of glaucophane-lawsonite zone blueschists from the Tavsanlı region, northwest Turkey. *Contrib. Mineral. Petrol.*, 72, 243–55.
- Okay, A.I. (1982) Incipient blueschist metamorphism and metasomatism in the Tavşanlı region, northwest

Turkey. Contrib. Mineral. Petrol., 79, 361-7.

- Okay, A.I. (1984) Distribution and characteristics of the northwest Turkish blueschists. In *The Geological Evolution of the Eastern Mediterranean* (A.H.F. Robertson and J.E. Dixon, eds.), Geological Society of London Special Publication No. 17, 455-66.
- Okay A.I. and Kelley, S.P. (1994) Tectonic setting, petrology and geochronology of jadeite + glaucophane and chloritoid + glaucophane schists from northwest Turkey. J. Metam. Geol., 12, 455-66.
- Saliot, P. (1979) La jadéite dans les Alpes françaises. Bull. Mineral., 102, 391-401.
- Seki, Y. and Kennedy, C. (1964) The breakdown of potassium feldspar KAlSi₃O₈ at high temperatures and pressures. *Amer. Mineral.*, 49, 1688-706.
- Woolley, A.R., Platt, R.G. and Eby, G.N. (1996) Relatively aluminous alkali pyroxene in nepheline syenites from Malawi: Mineralogical response to metamorphism in alkaline rocks. *Canad. Mineral.*, 34, 423-34.

[Manuscript received 27 November 1996: revised 9 June 1997]