THE NATURE OF Mg²⁺—Fe²⁺ DISTRIBUTION IN SOME FERROMAGNESIAN SILICATE MINERALS

Subrata Ghose, Department of Geology, University of Chicago, Chicago, Illinois.

ABSTRACT

Recent structure determinations of cummingtonite and pigeonite indicate that Fe²⁺ usually prefers the Ca-position rather than Mg-position in ferromagnesian silicates. Schemes of Mg²⁺—Fe²⁺ ordering in cummingtonite, anthophyllite, hypersthene and pigeonite are described and a scheme of Mg²⁺—Fe²⁺ ordering for olivine is predicted. A crystal chemical explanation is given for the fact that among coexisting silicate minerals in equilibrium, Fe—Mg silicates are richer in Fe²⁺ than the corresponding Ca—Mg silicate.

Introduction

Since Mg—Fe members of mineral systems form continuous solid solution series, it is generally believed that Mg²+ and Fe²+ can replace each other with equal ease and they play an equivalent role in silicate minerals. Similar ionic size and charge are supposed to explain this phenomenon. That this is not strictly the case has been shown by Ramberg and DeVore (1951) and Ramberg (1952). They showed that in coexisting silicates in equilibrium, Fe²+ goes preferentially to the less polymerised silicate than Mg²+. Subsequently, DeVore (1957) presented a case for Mg-Fe ordering in an orthopyroxene of (Mg₀.₅—Fe₀.₅)SiO₃ composition. In the two types of six-coordinated positions, the Ca-position (by comparison with diopside) has two of its anions shared between two Si cations, which would not be very polarisable. For this reason, he predicted that an orthopyroxene of composition En₅o would be an ordered compound with all the Mg in the Ca-position and all the Fe²+ cations in the regular six-coordinated position.

However, a completely different scheme of Mg—Fe ordering in ferromagnesian pyroxenes and amphiboles evolved from the detailed structure determination of pigeonite (Morimoto *et al.*, 1960) and two members of the cummingtonite-grunerite series (Ghose and Hellner, 1959; Ghose, 1961).

$$\mathrm{Mg^{2+}}\mathrm{--Fe^{2+}}$$
 Ordering

 Mg^{2+} — Fe^{2+} ordering in the cummingtonite series

Determination and three dimensional refinement of the structure of a grunerite with about 30 mole per cent of the Mg component derived from the metamorphosed iron formations of Quebec (Mueller, 1960) in-

¹ Present address: Mineralogical Institute, University of Bern, Sahlistrasse 6, Bern, Switzerland.

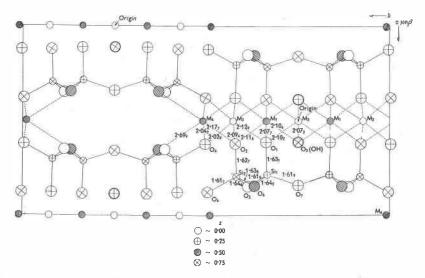


Fig. 1. Projection of the crystal structure of cummingtonite on (001).

dicated that M_4 position (Whittaker notation, Fig. 1) is principally occupied by Fe²⁺, while the rest of the Mg and Fe²⁺ are randomly distributed over M_1 , M_2 , and M_3 positions. To determine the Mg—Fe distribution over the four different metal positions more exactly, the structure of a cummingtonite with about 60 mole per cent of the Mg component was determined very accurately. For details of the structure determination and refinement of these two structures, see Ghose and Hellner (1959) and Ghose (1961). In the cummingtonite Mg—Fe distribution over the four positions is as follows:

 $M_1 = M_3 = 67$ per cent Mg^{2+} , 33 per cent Fe^{2+} $M_2 = 85$ per cent Mg^{2+} , 15 per cent Fe^{2+} $M_4 = 75$ per cent Fe^{2+} , 25 per cent Mg^{2+}

 M_4 position is principally occupied by Fe²⁺, M_2 by Mg²⁺, whereas M_1 and M_3 are occupied by the rest of the Mg²⁺ and Fe²⁺ in a random manner.

The M_4 position corresponds to the calcium position in the tremolite structure. One would expect this position to accommodate the larger of the two cations, namely, Fe²⁺. However, the interatomic bond distances indicate that this explanation is not acceptable. The M_4 — O_4 bond distance is 2.04 Å, M_4 — O_2 , 2.18 Å and M_4 — O_6 2.70 Å. The very short M_4 — O_4 bond indicates that there is covalent bonding between these two oxygens and M_4 , which is mostly occupied by Fe²⁺. Since the oxygen O_6 is shared by two silicons, its charge is virtually neutralised and its at-

traction to the M_4 -ion is weak as indicated by the long M_4 — O_6 distance. The oxygen O_4 is bonded to one silicon and two metals M_2 and M_4 , whereas oxygens O_1 and O_2 are bonded to one silicon and three metals each. Therefore, the M_4 — O_4 linkage is stronger than a single M—O bond.

Since Fe²⁺ is more electronegative than Mg^{2+} , O_2 and O_4 oxygens are strongly bonded to the M_4 atom. The neighboring M_2 position, therefore, is occupied by a less electronegative atom, if it is available, Mg^{2+} in the present case, so that the structure may not be highly strained.

The environments of M_1 and M_3 positions are very comparable and this fact is reflected in the metal content of these two positions which is the same.

The Mg^{2+} — Fe^{2+} ions lie in planes parallel to b c in cummingtonite. The nature of the Mg^{2+} — Fe^{2+} ordering is shown in Fig. 3(a), which is a section of the cummingtonite structure at x=0. If we designate A equal to Fe^{2+} , B equal to Mg^{2+} , and C equal to a mixture of Mg^{2+} and Fe^{2+} , we can describe the sequence as strings of $CCC \cdot \cdot \cdot$ flanked by two single chains of $ABAB \cdot \cdot \cdot \cdot$ parallel to c.

Mg^{2+} — Fe^{2+} ordering in anthophyllite

The structure of anthophyllite (Warren and Modell, 1930B) is very similar to that of cummingtonite, Mg_1 , Mg_2 , Mg_3 and Mg_4 in anthophyllite correspond to M_1 , M_2 , M_4 and M_3 in cummingtonite. By analogy, the scheme of Mg^{2+} — Fe^{2+} ordering in anthophyllite will be the same as that in cummingtonite and will look very similar to Fig. 3A, which will be a section of the anthophyllite structure parallel to bc at x=0.13.

Mg^{2+} — Fe^{2+} ordering in orthopyroxene

The environments of the metal atoms in the structure of hypersthene are very comparable to those of cummingtonite. In hypersthene, however, there are two crystallographically different metal positions as compared to four in cummingtonite. The $M_{\rm I}$ position (Fig. 2) corresponds to the Mg position in diopside or M_2 position in cummingtonite, whereas $M_{\rm II}$ position is comparable to the calcium position in diopside or M_4 position in cummingtonite. The oxygens O_2 and O_5 in hypersthene are very similar to the oxygen O_4 in cummingtonite, in that they are bonded to one silicon and two metals. Therefore, by analogy, it is expected that $M_{\rm II}$ position will be richer in Fe²⁺ than Mg^{2+} , in a partially ordered intermediate hypersthene.

The least-squares refinement of the (001) projection of an intermediate hypersthene (En_{53.3}Fs_{46.7}) from a granulite facies rock from Green-

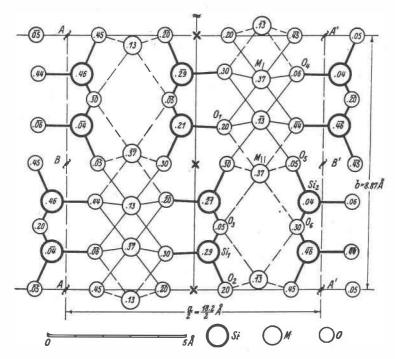


Fig. 2. Projection of the crystal structure of hypersthene on (001).
[After Warren and Modell, 1930B]

land indicates the following Mg^{2+} — Fe^{2+} distribution over the two metal sites (Ghose, 1960):

$$M_{\rm I} = {\rm F}e^{2+} 25\%, \, {\rm M}g^{2+} 75\%, \, M_{\rm II} = {\rm F}e^{2+} \, 80\%, \, {\rm M}g^{2+} \, 20\%$$

However, this distribution is tentative and the exact Mg²⁺—Fe²⁺ distribution over the two sites, as well as the bond lengths etc. must await the completion of the three dimensional refinement of the structure, which is in progress.

The nature of Mg^{2+} — Fe^{2+} ordering is shown in Fig 3(b) which is a section of the hypersthene structure parallel to bc at x=0.125. The sequence can be described as two parallel chains of ABAB \cdots parallel to c.

The determination of the structure of a ferromagnesian pigeonite by Morimoto *et al.* (1960) corroborates this scheme of Mg—Fe ordering in ferromagnesian pyroxenes. In the pigeonite (Wo₁₂En₂₆Fs₆₂) studied, the M_I position is occupied by 52 per cent Mg²⁺, 48 per cent Fe²⁺ and M_{II} position by 24 per cent Ca²⁺, 76 per cent Fe²⁺. (M_I and M_{II} in this paper

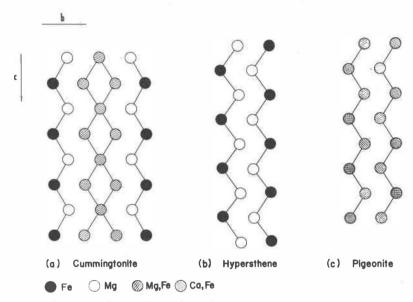


Fig. 3. Schemesof Mg^{2+} — Fe^{2+} ordering in (a) cummingtonite—three dimensional section of the structure parallel to bc at x=0. (b) hypersthene—three dimensional section through the structure parallel to bc at x=0.125. (c) pigeonite—three dimensional section through the structure parallel to bc at $x\sim0.25$.

correspond to Mg_1 and Mg_2 notation of Warren and Modell (1930A); this is reverse of that used by Morimoto *et al.* (1960).) Cation ordering scheme in pigeonite is shown in Fig. 3(c), which is a section of the pigeonite structure parallel to bc at $x \sim 0.25$.

Mg^{2+} — Fe^{2+} ordering in olivine

The natural olivine series has been studied by Eliseev (1958) by the powder method. The variation of the unit cell with composition in olivine does not follow Vegard's law, the deviation being most pronounced in the (Mg_{0.5}—Fe_{0.5})SiO₄ range. It is proposed that Mg²⁺—Fe²⁺ ordering takes place in the intermediate olivines at lower temperature.

The nature of the Mg^{2+} — Fe^{2+} ordering can be predicted from the analogy of monticellite $CaMgSiO_4$. Monticellite is isostructural with olivine, both belonging to the space group Pmcn. There are two crystallographically independent Mg^{2+} , Fe^{2+} positions in olivine— M_I corresponding to the Mg-position and M_{II} corresponding to the Ca-position in monticellite. From the consideration of the difference in the ionic sizes of Fe^{2+} and Mg^{2+} , it can be predicted that Fe^{2+} will be preferred in the M_{II} position in olivine, whereas Mg^{2+} will be preferred in the M_I position.

MG²⁺—FE²⁺ Fractionation Among Coexisting Pyroxenes AND AMPHIBOLES

Four of the coordination oxygens (O_2 and \bullet_4) around M_4 position are much closer in cummingtonite than they are in actinolite. This causes a further distortion of the silicate double chains away from the plane of the metal atoms in cummingtonite. This structural difference explains why there is no solid solution relationship between these two amphibole series.

The environment of the metal positions of the two amphiboles except M_4 are very similar. Between coexisting cummingtonite and actinolite in equilibrium, Fe²⁺ will be preferred in the M_4 position of cummingtonite. The other three metal positions will accommodate comparable amounts of Mg^{2+} , Fe²⁺ in both the structures. $Mg^{2+}/(Mg^{2+}+Fe^{2+})$ ratios of coexisting cummingtonite and actinolite from a metamorphosed iron formation near Quebec (Mueller, 1960, Table 4, Fig. 4) indicate that cummingtonite is relatively richer in Fe²⁺ than actinolite.

Upon extension of the above arguments one would expect that between coexisting orthopyroxene and calcium pyroxene, Fe²⁺ will be preferred in the $M_{\rm II}$ position of the orthopyroxene. Compositions of coexisting orthopyroxene and Ca-pyroxene, compiled by DeVore (1957, Table 1) indicate that eighteen, out of twenty-two examples, have Fe²⁺ relatively enriched in the orthopyroxene.

On the other hand, between coexisting Ca-pyroxene and actinolite Mg^{2+} —Fe²⁺ fractionation is found to be equal (Mueller, 1960, Table 4, Fig. 2). Since $M_{\rm II}$ position in Ca-pyroxene and M_4 position in actinolite are filled by calcium, there are no metal positions in either structure that will prefer Fe²⁺ over Mg^{2+} . However, the replacement of some Si⁴⁺ by Al³⁺ in hornblende may make it accept somewhat more Fe²⁺ than the coexisting Ca-pyroxene (DeVore, 1957, Table 4).

CONCLUSIONS

At subsolidus temperatures Fe^{2+} and Mg^{2+} do not play the same crystal chemical roles in ferromagnesian silicate minerals. This is shown by Fe^{2+} — Mg^{2+} ordering as well as different $Mg/Mg+Fe^{2+}$ ratios in coexisting minerals in equilibrium. Fe^{2+} usually prefers the Ca-position rather than Mg-position in a ferromagnesian mineral and Fe—Mg silicates are usually richer in Fe^{2+} than the coexisting Ca—Mg silicates.

ACKNOWLEDGMENTS

The author is indebted to Prof. Hans Ramberg for encouragement and helpful discussions. He is grateful to Prof. George A. Jeffrey, Crystallography Laboratory, University of Pittsburgh, in whose laboratory the paper has been written, for facilities provided. The computation associated with the refinement of the structure of hypersthene has been carried out at the Computing and Data Processing Center, University of Pittsburgh, with the support of Grant No. G7395 from the National Science Foundation.

REFERENCES

- DeVore, G. W. (1957), The association of strongly polarizing cations with weakly polarizing cations as a major influence in element distribution, mineral composition and crystal growth. *Jour. Geol.*, **65**, 178–195.
- ELISEEV, E. N. (1958), New data on the crystal structure of olivine (Eng. transl.) Kristallografiya, 3, 163-170.
- GHOSE, S. (1960), Unpublished Research.
- —— (1961), The crystal structure of a cummingtonite. Acta. Cryst., 14, 622-627.
- ——— AND E. HELLNER, (1959), The crystal structure of grunerite and observations on the Mg-Fe distribution. *Jour. Geol.*, **67**, 691–701.
- MORIMOTO, N., D. E. APPLEMAN, AND H. T. EVANS, Jr. (1960), The crystal structure of clinoenstatite and pigeonite. Zeit. Krist., 114, 120-147.
- MUELLER, R. F. (1960), Compositional characteristics and equilibrium relations in mineral assemblages of a metamorphosed iron formation. *Am. Jour. Sci.*, 258, 449–497.
- Ramberg, H. (1952), Chemical bonds and the distribution of cations in silicates. *Jour. Geol.*, **60**, 331–335.
- ——— AND G. W. DEVORE, (1951), The distribution of Fe⁺⁺ and Mg⁺⁺ in coexisting olivines and pyroxenes. *Jour. Geol.*, **59**, 193–210.
- WARREN, B. E. AND D. I. MODELL, (1930A), The structure of enstatite, MgSiO₃. Zeit. Krist., 75, 1-14.
- ——— (1930B), The structure of anthophyllite, $H_2Mg_7(SiO_3)_8$. Zeit. Krist., 75, 161–178.

Manuscript received, January 20, 1961.