PYROXENES IN THE BLUESCHIST FACIES OF CALIFORNIA*

R. G. COLEMAN** and JOAN R. CLARK***

U.S. Geological Survey

ABSTRACT. Blueschist metamorphism of Franciscan Formation in California has produced characteristic pyroxenes as related to their host rock. Pure end-member jadeite is restricted to metasomatized leucocratic masses within scrpentinite. Jadeitic pyroxene (jd. 70-90) coexists with quartz in metagraywackes, and omphacite or acmitic pyroxene are present in the metabasalts. Metacherts are characterized by acmitic pyroxenes and contain neither jadeite nor omphacite.

Chemical, optical, and X-ray parameters of the pyroxenes from representative rocks demonstrate strong variations related to rock composition. The jadeites have a space-group symmetry of C2/c, whereas the presence of weak reflections in these omphacites is incompatible with this symmetry group, and structural refinement shows the true space group to be P2.

Experimental work indicates that at the pressure-temperature conditions of the blueschist metamorphism, jadeite and compositionally related pyroxenes are favored by high pressure. The contemporaneous metamorphism demands a similar pressure-temperature environment for the pyroxenes from different rock types, and thus in the silica-deficient environment of the serpentinites pure jadeites form, whereas in other rock types where excess silica is present, only jadeitic pyroxene and omphacite are stable.

INTRODUCTION

It is now well established that the blueschist metamorphic facies is characterized generally by relatively high pressures and low temperatures compared with other facies. The physical and chemical characteristics of the pyroxenes forming in such an environment can be expected to be somewhat different from those of pyroxenes crystallizing in environments where temperature is predominant over pressure. Jadeitic pyroxenes and related types in the blueschist facies form within two distinct geologic environments as part of the blueschist periods of metamorphism: (1) Regional metamorphism of graywackes, basalts, and metacherts produces widespread jadeitic pyroxene, omphacite, and acmitic pyroxenes, respectively. (2) Local concentrations of pure jadeite occur as monomineralic pods and veins in metasomatized tectonic inclusions within sheared serpentinites. This formation of pure jadeite within the sheared serpentinites is considered to be contemporaneous with the blueschist metamorphism of the surrounding graywackes and volcanics of the Franciscan Formation (Coleman, 1961), which is of Jurassic and Cretaceous age. The purpose of this paper is to relate the compositional variations and physical properties of the pyroxenes to the rock types. A comprehensive discussion of the geology related to the Franciscan blueschists is given by Bailey, Irwin, and Jones (1964).

^{*} Studies of silicate minerals (6). Publication authorized by the Director, U.S. Geological Survey.

^{**} Menlo Park, California 94025.

^{***} Washington, D. C. 20242.

PETROLOGY

The pyroxenes in the blueschists, although generally sodic, do show a broad compositional range characteristic of the rock types within which they crystallize: metagraywackes, metacherts, metabasalts, and serpentinites.

Metagraywackes.—The metagraywackes and shales are the most abundant rock types within the Franciscan blueschist terrains, and hence the associated jadeitic pyroxene is the most common species. The metagraywackes are characterized by a lack of distinct planar structures and in the field have the same appearance as unmetamorphosed graywackes. The characteristic mineral assemblage is quartz–jadeitic pyroxene–lawsonite–white mica with varying amounts of glaucophane, aragonite-calcite, chlorite, and albite. Lower-grade rocks with a bulk composition equivalent to that of the jadeitic pyroxene-bearing metagraywackes contain the assemblage quartz–white mica–chlorite–albite–lawsonite–aragonite. Although the jadeitic pyroxenes contain 70 to 90 mole percent of the jadeite component, the occurrence of albite + quartz in veins and segregations rather than pure end-member jadeite, NaAlSi₂O₆, indicates that quartz + albite is stable and that the pressure is below the reaction curve albite \rightarrow jadeite + quartz.

Metacherts.—Even though the metacherts produce rather spectacular metamorphic specimens within the blueschists of California, they represent only a small proportion (less than one percent) of the total Franciscan section. The metacherts are characterized by extremely thin beds(0.5 to 10.0 mm) and abrupt changes in bulk composition from one bed to the next. Aegirine and aegirine-augite are the pyroxenes characteristic of these metacherts, and the commonly associated minerals are: quartz, garnet, crossite-riebeckite, stilpnomelane, deerite, and white mica. Too few analyses are available to estimate the probable range in composition of the pyroxenes, although the jadeite component is probably less than 20 mole percent. The discontinuous nature of the chert exposures precludes tracing any relationship between pyroxene compositions and the grade of metamorphism.

Metabasalts.—The results of metamorphism are more significant and more readily recognized in metabasalts than in the other rock types under discussion, because the original pyrogenic minerals of the metabasalts are less stable during metamorphism. The metabasalts have been classified as type II, type III, or type IV (Coleman and Lee, 1963). Type II metabasalts contain omphacite rich in acmite component (greater than 30 mole precent) and associated with glaucophane, lawsonite, pumpellyite, IM white mica, chlorite, and aragonite. The igneous textures and structures are retained in the type II metabasalts, but the rock has completely recrystallized. The type III metabasalts have the same mineral assemblages as type II metabasalts, but coarser crystals and a well-developed metamorphic fabric characterize the intermediate type. The pyroxene common in these type III metabasalts is omphacite which has a composition nearly identical to that of omphacites from type IV eclogites. In the type IV metabasalts, the mineral assemblages include garnet, glaucophane, epidote, and white mica. Omphacite is again the pyroxene most commonly present, appearing both in eclogites and also in glaucophane schists, and having a relatively constant composition of about 35 mole percent jadeite and 50 mole percent diopside; the remaining 15 percent varied widely.

Serpentinites.-The occurrence of nearly pure end-member jadeite, $NaAlSi_2O_6$, is restricted to the sheared serpentinite bodies within the Franciscan Formation, and these jadeites are not associated with quartz. The largest known deposits of jadeite in the California Coast Ranges are contained in the New Idria serpentinite mass; smaller finds of jadeite have been reported from serpentinite masses located elsewhere (Coleman, 1961). Two distinct environments are recognized for the New Idria jadeite deposits: (1) tectonic inclusions of albite-crossite-pyroxene schist containing jadeite as an essential mineral or in crosscutting veins; acmite is a common accessory mineral in the schist; (2) podlike bodies characterized by a central core of jadeitic pyroxene surrounded by a calc-silicate rim. The veins in the schist contain pure white jadeite associated with albite and analcite, whereas the pods contain dark green, nearly monomineralic jadeitic pyroxene, surrounded by a rim containing pectolite, hydrogarnet, thomsonite, and sphene. The composition of the white jadeite in the veins from tectonic inclusions is 97 mole percent jadeite, but that of the dark-green variety from the schists and pods ranges from nearly pure to 75 mole percent jadeite. In both environments, sufficient metasomatic exchange has taken place with the surrounding serpentinite so that the original host rocks containing the jadeite have unusual chemical compositions, undersaturated with respect to silica and enriched with respect to sodium and aluminum. The presence of pure jadeite here places the pressure above the reaction $Id \rightleftharpoons Ne + Ab$. Thus the blueschist facies lies between the breakdown curves for pure jadeite and pure albite.

MINERALOGY

The mineralogical discussion is based on study of fourteen analyzed pyroxenes from the California blueschist terrains; data for representative samples are presented in tables 1 through 4. No data are available at present for samples from the metacherts. The jadeites and jadeitic pyroxenes from serpentinites have been described by Coleman (1961). The jadeitic pyroxenes from the metagraywackes were discussed by Coleman (1965), and the omphacites from metabasalts were studied by Coleman and others (1965). Some of the present data are new, however, notably some X-ray diffraction powder data and the unit-cell constants. In the experimental work, care was taken to obtain and use only homogeneous, purified samples.

Chemistry.—The chemical analyses of representative pyroxenes are given in table 1, and the calculations of formulas in table 2. The formulas

TABLE 1

	Serpentinites		Metagraywackes	Metabasalts		
	New Idr	Creek, ia district, to County	Angel Island, San Fran- cisco Bay	Ward Creek, Sonoma County	Tiburon Peninsula, Marin County Omphacite ^t 100-RGC-58	
Oxide	Jadeite1 R-1854	Jadeitic pyroxene ² R-1853	Jadeitic pyroxene ³ B-48	Acmitic pyroxene4 15-CZ-60		
SiO ₂	59.06	56.54	59.20	51.8	54.3	
Al_2O_3	24.62	18.38	21.94	11.2	10.0	
TiO ₂	0.08	0.44	0.50	2.8	0.20	
Fe_2O_3	0.41	5.67	1.42	11.3	3.5	
V_2O_3			0.09			
FeO	0.18	1.05	0.64	2.4	3.2	
MnO	0.03	0.10	0.03	0.11	0.02	
MgO	0.17	1.44	1.04	3.6	8.2	
CaO	0.35	2.69	1.14	5.1	13.3	
Na ₂ O	14.95	13.00	13.70	9.6	6.8	
K ₂ O	0.01	0.03	0.08	0.38	0.02	
H_2O^+	0.07	0.20	0.	} 1.9	0.12	
H_2O^-	0.03	0.05	0.05	∫ ^{1.5}	0.06	
Other		0.01	0.04			
Total	99.96	99.60	99.87	100.2	99.7	

Chemical analyses of pyroxenes from the blueschist facies, California

¹ Analyst, Eileen H. Oslund, University of Minnesota. Coleman (1961, table 1, column 2).

² Analyst, Eileen H. Oslund, University of Minnesota. Coleman (1961, table 1, column 3).

³ Analysts, R. E. Stevens, A. A. Chodos, S. T. Neil, A. C. Bettiga, and E. Godijn, U.S. Geological Survey. Coleman (1965, table 1, sample 1). Other elements determined: ZrO_2 , 0.009; Cr_2O_3 , 0.010; NiO, 0.004; BaO, 0.003; BeO, 0.0005; CoO, 0.0003; CuO, 0.002; PbO, 0.002; Sc.O₃, 0.008; Ag 0.003 percent.

0.002; PbO, 0.002; Sc₂O₃, 0.008; Ag 0.003 percent. 4 Analysts, L. B. Beatty, A. C. Bettiga, and W. W. Brannock, U.S. Geological Survey. Coleman and others (1965, table 5, sample 15-CZ-60).

⁵ Analysts, L. B. Beatty, A. C. Bettiga, and W. W. Brannock, U.S. Geological Survey. Coleman and others (1965, table 5, sample 100-RGC-58).

are expressed as $(M2)(M1)T_2O_6$, where M2 refers to Ca and Na, M1 to Mg, Al, Fe, and Ti, and T to Si and tetrahedrally coordinated Al as required to make a total of two atoms. The pure jadeites have virtually no Al in tetrahedral coordination, a feature of high-pressure minerals that has been commented on by Thompson (1947) and Yoder (1950), among others. The omphacites have somewhat more Al in tetrahedral coordination, and the acmitic pyroxenes appear to have the most, but the maximum amount in any of these pyroxenes does not exceed 5 percent of the total tetrahedral contents. All remaining Al is assumed to be in octahedral coordinations varies slightly above the expected value of 1.00 for the pyroxenes.

TABLE	2
-------	---

	Serper	ntinites	Metagraywackes	Metabasalts		
	New Idr	Creek, ia district, to County	Angel Island, San Fran- cisco Bay	Ward Creek, Sonoma County	Tiburon Peninsula, Marin County	
Element	Jadeite R-1854	Jadeitic pyroxene R-1853	Jadeitic pyroxene B-48	Acmitic pyroxene 15-CZ-60	Omphacite 100-RGC-58	
Si	1.99	1.98	2.02	1.91	1.96	
Al	0.01	0.02		0.09	0.04	
Σ T cations	2.00	2.00	2.02	2.00	2.00	
Al	0.97	0.74	0.88	0.40	0.39	
Ti		0.01	0.01	0.08	0.01	
Fe ³⁺	0.01	0.15	0.04	0.31	0.10	
Mg	0.01	0.07	0.05	0.20	0.44	
Fe ²⁺		0.03	0.02	0.07	0.10	
Σ M1 cations	0.99	1.00	1.00	1.06	1.04	
Na	0.98	0.88	0.90	0.69	0.48	
Ca	0.01	0.10	0.04	0.20	0.51	
K				0.01		
Σ M2 cations	0.99	0.98	0.94	0.90	0.99	
Pyroxene Component						
Jadeite	98.0%	73.5%	87.5%	37.3%	37.5%	
Acmite	1.0	15.0	3.7	33.3	9.5	
$\begin{array}{c} \operatorname{Di}+\operatorname{He}\\+\operatorname{Tsch}\end{array}$	1.0	11.5	8.8	29.4	53.0	

Chemical formulas* of pyroxenes from the blueschist facies, California

* Calculations based on six oxygens per formula unit, (M2) (M1) T_2O_6 where M1 refers to the octahedrally coordinated cations, M2, to the larger cations, and T, to the tetrahedrally coordinated cations, which are made up to 2.00 if necessary by adding A1.

from metabasalts, and the sum of the M2 cations is substantially less than 1.00 for two samples. These variations may reflect the difficulties of obtaining a sufficiently large homogeneous sample for bulk chemical analysis.

The chemical variations among these California pyroxenes are shown on the compositional diagram (fig. 1), on which the approximate fields for pyroxenes from serpentinites, metagraywackes, and metabasalts are indicated. There appears to be a definite compositional gap between the jadeitic pyroxenes from serpentinites and metagraywackes, and the omphacites from the metabasalts. Dobretsov (1962) discusses miscibility limits and mean compositions of jadeitic pyroxenes and concludes that

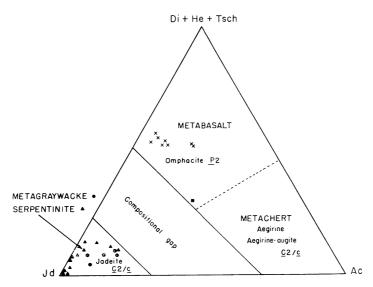


Fig. 1. Triangular diagram showing compositional variation of pyroxenes in terms of the components, jadeite (Jd), acmite (Ac), and diopside (Di) plus hedenbergite (He) plus Tschermakite (Tsch). Analyzed pyroxenes from the blueschist areas of California are represented by triangles for jadeites and jadeitic pyroxenes from serpentinites, dots for jadeitic pyroxenes from metagraywackes, crosses for omphacites from metabasalts, and squares for acmitic pyroxene from metabasalt.

diopside-jadeites (omphacites) are separated by an immiscibility region from jadeites. On his diagram, the compositional gap falls between 60 and 80 mole percent jadeite. The present plot of the California pyroxenes confirms the presence of a natural gap along the diopside-jadeite join, although here it occurs between 45 and 75 mole percent jadeite.

X-ray diffraction studies.—Powder patterns were prepared on a diffractometer for the same pyroxenes described in tables 1 and 2. The observed peaks are indexed and listed in table 3 for the five representative pyroxenes. Unit-cell parameters were obtained from least-squares refinement of the X-ray diffraction powder data (Evans, Appleman, and Handwerker, 1963), and these values are given in table 4. As would be expected, the cell volumes of the acmitic pyroxenes and the omphacites are appreciably larger than those of jadeites and jadeitic pyroxenes.

The crystal structure of jadeite has recently been refined by Prewitt and Burnham (1966); the space-group symmetry is C2/c, and the structure is that established for diopside by Warren and Bragg (1928). However, single-crystal, X-ray diffraction photographs of seven California omphacites (Coleman and others, 1965) reveal the presence of weak reflections violating C2/c symmetry (that is, having hkl with h + k = 2n + 1, and h0l with l = 2n + 1). A crystal structure refinement of one of these omphacites has been carried out in space-group P2 (Clark and Papike, 1966) and demonstrates that the crystal has an ordered arrangement of cations, with a formula idealized to $Na_{0.5}Ca_{0.5}(Mg,Fe^{2*})_{0.5}(Al,Fe^{3*})_{0.5}Si_2O_6$. The M2 cation site that is occupied by Na in jadeite splits into four crystallographically distinct sites in P2 omphacites, and so does the M1 site that is occupied by Al in jadeite. Neither the P2 symmetry nor the cation ordering can be detected from examination of powder data alone, because the reflections violating C2/c symmetry are weak and do not appear on the powder patterns. Structural classifications among clinopyroxenes on the basis of powder data were attempted by Ginzburg and Sidorenko (1964); without single-crystal studies, such classifications are unlikely to be useful, because the initial assumptions are incorrect.

Finally, a word of caution concerning interpretation of data for jadeitic pyroxenes is in order, following preliminary single-crystal examination of a jadeitic pyroxene from a tectonic block at Valley Ford, California. The single-crystal patterns revealed the presence of two phases, tentatively identified as jadeite and an amphibole, coexisting in a crystal that was considered representative and a homogeneous sample. Optical examination showed strong dispersion and a lower birefringence than for pure jadeite, but the presence of two phases was not detected optically. The existence of a natural compositional gap between omphacite and jadeitic pyroxene may indicate a solvus between jadeite and diopside. Thus two-pyroxene rocks can be anticipated within the blueschist facies. Pyroxene samples presented in this paper appear to be one phase as determined by single crystal X-ray and optical determinations, and as yet the authors have not discovered a two-pyroxene rock.

Optical and physical properties.—The optical measurements were made with sodium light, and the index of refraction liquids were checked with the Abbé refractometer. The pyroxene indices of refraction are considered reliable to \pm 0.003, although accurate and reproducible optical determinations on these pyroxenes, particularly the omphacites, were difficult because postmetamorphic deformation of the crystals produced patchy extinction patterns. The increase in indices from jadeite to omphacite (table 4) is probably largely due to the substitution of Fe for Al in the pyroxene structure. The acmitic pyroxene has indices of refraction close to those of omphacite, although its powder pattern resembles that of jadeite.

Erratic variations of the optic axial angles and the extinction angles Z_{AC} (table 4) were found during measurements of these pyroxenes. Comment has already been made on the strong dispersion and lower birefringence of the jadeitic pyroxene from the metagraywackes, and a possible cause suggested. The metagraywacke jadeitic pyroxenes characteristically exhibit such optical anomalies, and early petrologists were thus led to identify the pyroxene incorrectly as clinozoisite.

The specific gravities (table 4) show little variation from jadeite to omphacite, because the mass and volume both increase, and thus the density remains approximately constant.

		Serper	ntinites		Metagray	wackes		Metal	oasalts	
Mono-	Clea		ew Idria distri to County	ct,	Angel Island, San Francisco Bay		Ward Creek, Sonoma County		Tiburon Peninsula, Marin County	
clinic C2/c	Jade R-18		Jadeitic p R-18	oyroxene 353	Jadeitic p B-		Acmitic 1 15-C	oyroxene Z-60		hacite GC-58
hkl	d observed (Å)	Peak height	d observed (Å)	Peak height	d observed (Å)	Peak height	d observed (Å)	Peak height	d observed (Å)	Peak height
110	6.22	15	6.27	10	6.20	30	6.31	55	6.38	15
200	4.50	5								
111	4.35	5								
020	4.29	45	4.32	15	4.31	20	4.35	25	4.40	40
021	3.250	5	3.266	5	3.263	5	3.34	10	3.317	10
220	3.104	30	3.124	10	3.117	15	3.163	20	3.179	100
221	2.922	75	2.934	70	2.931	95	2.954	35	2.970	100
310	1	100	1		1	100	2.880	100	2.893	90
311	2.831	100	2.845	100	2.841	100	2.860	70	2.872	35
202	2.527	2								
131	1 0 100	90	1 9 501	95	0 407	30	1 9 4 1 4	90	2.541	35
002	2.490	20	2.501	35	2.497	30	2.515	20	2.521	15
221	2.417	25	2.431	25	2.427	30	2.453	20	2.474	50

TABLE 3

X-ray diffraction powder data* for pyroxenes from the blueschist facies, California

311	2.206	10	2.214	15	2.214	10	2.259	5	2.258	15	
112, 022	2.161	5	2.168	10	2.168	10	2.183	5	2.193	5	
<u>330, 3</u> 31	2.069	30	2.079	15	2.076	20	2.106	20	2.112	60	
421	2.046	10			2.055	10	2.086	20	2.082	15	
402	1.993	2	2.003	5	2.001	5	1.000		1	00	
041	1.968	15	1.979	10	1.978	10	{ 1.998	15	2.014	20	
202					1.953	2					
132	1.930	2									
241	1.887	5	1.899	2	1.896	5					
511	1.839	2			1.846	2					
422					1.815	2					
510, 132	1.761	10	1.770	5	1.767	10	1.795	10	1.799	25	
150	1.684	10	1.697	5	1.693	10	1.718	15	1.726	40	
313, 312	1.651	2	1.658	2	1.657	5					
042, 151	1.624	5							1.659	2	
223	1.611	5	1.616	5	1.615	2			1.626	2	
$\overline{531}$	1.572	20	1.581	10	1.579	15	1.598	15	1.602	30	
440	1.552	15	1.559	5	1.558	5	1.583	15	1.588	30	
530									1.555	2	
600	1	10	1	2	1	ب			1.529	10	
$\overline{6}02$	$\{ 1.499 \}$	10	${1.505}$	5	1.505	5					
350	1.488	10							1.525	20	
50	1.400	10							1.545	20	

* Diffractometer patterns, CuK_{α} 1.5418Å or CuK_{α_1} 1.5404Å; internal standards LiF or CaF_2 used. Indexing based on values calculated from cell constants given in table 4 by comparison with single crystal photographs and calculated powder intensities. Patterns for the jadeitic and acmitic pyroxenes contained a few peaks not due to pyroxene; some were identified as probably due to sphene and quartz, associated minerals. Variations in peak heights among the samples therefore should not be considered significant.

TABLE 4

	Serpe	ntinites	Metagraywackes	Metabasalts		
	New Idr	Creek, ia district, ito County	Angel Island, San Fran- cisco Bay	Ward Creek, Sonoma County	Tiburon Peninsula, Marin County	
	Jadeite*** R-1 854	Jadeitic pyroxene R-1853	Jadeitic pyroxene B-48	Acmitic pyroxene 15-CZ-60	Omphacite 100-RGC-58	
Space Groups	C2/c	C2/c	C2/c	C2/c	P2	
a (Å)	9.437 ± 6	9.486 ± 8	9.468 ± 6	9.58 ± 2	9.596 ± 6	
b (\mathbf{A})	8.574 ± 6	8.622 ± 6	8.616 ± 6	8.75 ± 2	8.771 ± 6	
c (Å)	5.225 ± 6	5.241 ± 4	5.240 ± 4	5.36 ± 5	5.265 ± 6	
β	107°35′±5′	107°35′±5′	$107^{\circ}32' \pm 5'$	107°01′±10′	106°56′±5′	
Cell Volume (Å ³)	403.0	408.6	407.6	425.3	423.9	
Specific gravity (observed)	3.33	3.33	3.32	3.30	3.34	
α	1.654	1.679	1.670	1.677	1.682	
β	1.656	1.681	1.671	1.679	1.689	
γ	1.666	1.685	1.678	1.685	1.705	
2V (observed)	70°	64°	60-68°	74°	69°	
Z _A c	35°	- 38°	40°	49°	48°	
Dispersion	none	r>v, strong	r>v, strong	r>v, strong	r>v, weak	

Cell constants* and optical data** for pyroxenes from the blueschist facies, California

* Cell constants obtained from least-squares refinement of powder data, following a computer program by Evans, Appleman, and Handwerker, 1963 (except that the values for omphacite are taken from single-crystal measurements); the given error applies in the last figure, that is, 9.437 ± 6 stands for 9.437 ± 0.006 Å.

** Indices of refraction measured at 25°C using Na light; errors estimated as \pm 0.003.

*** The cell constants given by Prewitt and Burnham (1966) for jadeite of composition (Na_{0.08}Ca_{0.02}) (Al_{0.00}Mg_{0.01}) (Si_{1.00}Fe³⁺0.01) O₆ from the Santa Rita Peak area of the New Idria district, California, are $a = 9.418 \pm 0.001$, $b = 8.562 \pm 0.002$, $c = 5.219 \pm 0.001$ Å, $\beta = 107.58 \pm 0.01^{\circ}$, $V = 401.20 \pm 0.15$ Å³.

PARAGENESIS

Jadeite, jadeitic pyroxene, omphacite, and aegirine-augite are the characteristic pyroxenes of this high-pressure blueschist metamorphism in California. Even though apparently unique in the widespread occurrence of aragonite, the California blueschist metamorphism does have remarkable similarities to mineral assemblages of blueschist areas elsewhere in the world. The earlier descriptions and discussions of pure jadeite from Burma (Bleeck, 1907; Lacroix, 1930), Japan (Iwao, 1953; Seki and Shido, 1959; Chihara, 1960), China (Schuller, 1961), and Guatemala (Foshag, 1957) make it clear that pure jadeite forms within serpentinites associated with blueschists. The occurrence and documentation of the presence of pure jadeite in U.S.S.R. serpentinite bodies similar to those in California, Burma, and Japan have been summarized by Dobretsov (1964). The Borus serpentinites of West Sayan, U.S.S.R., include metasomatized leucocratic inclusions that contain pure jadeite. The serpentinite bodies are surrounded by amphibolite facies associated with minor blueschists (Dobretsov, 1963). In the Pay-Er ultramafic massive, Polar Urals, U.S.S.R., pure jadeite is contained in metasomatized gabbros and albitites within serpentinite, closely associated with blueschists and eclogite-like rocks (Morkovkina, 1960). The Kenterlauss serpentinite massif, Lake Balkash region, U.S.S.R., contains tectonic inclusions of metasomatized leucocratic rocks containing pure jadeite associated with blueschists (Moskaleva, 1962; Dobretsov and Ponomareva, 1965). As might be anticipated, these serpentinite masses containing jadeite are related to narrow elongate belts of high-pressure metamorphism, including blueschists (Dobretsov and others, 1966). There now seems little doubt that pure end-member jadeite is restricted to silica-undersaturated, metasomatized, leucocratic masses contained within serpentinites. The metasomatic alteration and serpentinization are contemporaneous with the tectonism accompanying blueschist metamorphism. The appropriate bulk compositions within the leucocratic masses reflect exchange of material between serpentinite and inclusions, but the stabilization of jadeite depends fundamentally upon the maintenance of appropriate pressuretemperature conditions.

Jadeitic pyroxene coexisting with quartz within metagraywackes of these narrow blueschist metamorphic belts was first discovered by de Roever (1955) in the eastern Celebes; Bloxam (1956) reported a similar occurrence in California. Later Seki and Shido (1959) and Seki (1960) discovered jadeitic pyroxene in the metagraywackes of the Sanbagawa and Kumikotan metamorphic belts of Japan. The occurrence of glaucophane schist has long been known in the western Alps, but only recently has jadeitic pyroxene (Lorenzoni, 1963; Lefèvre and Michard, 1965) been reported from metagraywackes and metarhyolites and, in particular, in the external border of the Penninic Zone (Bearth, 1966). The jadeitic pyroxene of these metagraywackes is not pure NaAlSi₂O₆ but contains more than 10 mole percent of other pyroxene components and coexists with quartz together with lawsonite, glaucophane, albite, and white mica. Omphacites (chloromelanites) and acmitic pyroxenes have been reported from blueschists within the high-pressure blueschist belts, and as in California omphacite is usually restricted to rocks of basaltic composition (Bearth, 1959; Chesnokov, 1959; Iwasaki, 1960). Coleman and others (1965) have clarified the relationships between the blueschist eclogites and eclogites of other origins. Omphacites from the blueschist eclogites are richer in jadeite and coexist with garnets containing less pyrope (< 20 mole percent) than is typical of eclogites formed under different pressure-temperature conditions.

Experimental work on pure jadeite has left little doubt that its formation must be favored by high pressures. The stability of jadeite in the silica-deficient environment of the serpentinite occurrences is limited by the equilibrium reaction

The equilibrium curve for this reaction has been determined by the experimental results of Robertson, Birch, and MacDonald (1957) (fig. 2). Even though the calculated curve from the thermochemical data of Kelly and others (1953) does not coincide with the experimental curve, the results from both methods indicate that crystallization of pure jadeite in the silica-undersaturated environment of serpentinites is thermochemically possible at pressure-temperature conditions expected

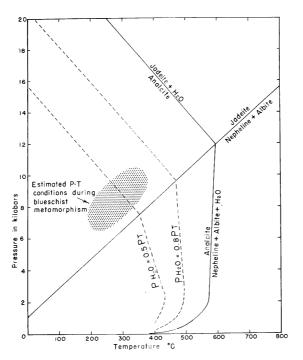


Fig. 2. Pressure-temperature diagram showing equilibrium curves determined experimentally and by thermodynamic calculations. The reactions presented are those that may be characteristic of a silica-deficient environment where jadeite forms within leucocratic masses within serpentinite. The nepheline + albite \rightarrow jadeite curve is from Robertson, Birch, and MacDonald (1957), the nepheline + albite + H₂O \rightarrow analcite curve is from Yoder (1964), and the analcite \rightarrow jadeite + H₂O curve is from Griggs and Kennedy (1956). Dobretsov (1966) has calculated the effect of reducing the partial pressure of water on the two analcite curves, and his calculations at P_{H2O} = 0.8 PT and P_{H2O} = 0.5 PT are shown as dashed lines.

within the Earth's crust. When water is present with variable activity during the formation of jadeite within serpentinites, analcite may be present in close association with jadeite (Coleman, 1961; Dobretsov, 1964). If the partial pressure of water is equal to the total pressure, the field of stability for analcite is greatly enlarged (fig. 2). Should the partial pressure of water drop below that of the total pressure, the stability field of jadeite becomes enlarged and that for analcite is restricted (Dobretsov, 1966). The experimental work on the system NaAlSi₂O₆-H₂O-argon by Greenwood (1961) demonstrates the constriction of the analcite stability field by lowering the partial pressure of water.

For the jadeitic pyroxenes occurring in the metagraywackes, the reaction

$$\begin{array}{rcl} NaAlSi_{3}O_{8} & \rightarrow & NaAlSi_{2}O_{6} & + & SiO_{2} \\ albite & & jadeite & quartz \end{array}$$
(2)

most nearly approximates the natural situation. Considering the fact that none of the jadeitic pyroxenes from metagraywackes appear to be pure jadeite in equilibrium with quartz (Coleman, 1965; Bloxam, 1956; Lefèvre and Michard, 1965; Lorenzoni, 1963), the breakdown of pure albite to form jadeite + quartz places the upper limit of the blueschist facies at the equilibrium curve of reaction (2) (fig. 3). Coleman (1965) suggested that substitution of significant amounts of other pyroxene components would lower the pressure necessary to produce a jadeitic pyroxene in equilibrium with quartz (fig. 3). Assuming that formation of the jadeitic pyroxenes in serpentinites and metagraywackes are contemporaneous, it seems unlikely that the pressure-temperature conditions are widely disparate, and therefore the reduction of the pressure required for the equilibriation line of reaction (2) by solid solution of pyroxene components lies somewhere between the calcite-aragonite and albite \rightarrow jadeite + quartz equilibrium curves.

Experimental work of Kushiro (1965) on the diopside-albite join shows that 10 to 20 mole percent diopside solid solution in jadeite produces only a slight lowering of the jadeitic pyroxene + quartz stability curve. On the other hand, experimental work by R. C. Newton (University of Chicago, written communication, 1967) has shown that jadeitic pyroxene of the composition $Jd_{s2}Ac_{14}Di_4$ in equilibrium with quartz has a stability curve approximately 1 kilobar below that for pure jadeite + quartz.

Pressure-temperature conditions of blueschist metamorphism have been estimated by various methods (Ernst and Seki, 1967; Coleman, 1967), and it is generally agreed that the temperatures probably range from 200° to 300°C and pressure 6 to 9 kilobars. The temperature has been estimated by O^{18}/O^{16} fractionation temperature curves for quartz-carbonate pairs from the Cazadero blueschists (Hugh P. Taylor, California Institute of Technology, written communication, 1966). When aragonite is present in equilibrium with the pyroxenes, a minimum pressure can

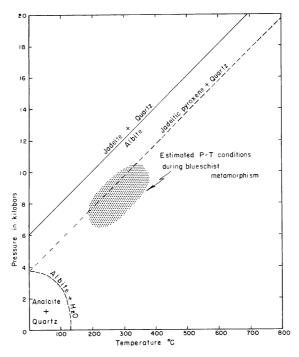


Fig. 3. Pressure-temperature diagram showing equilibrium curves determined experimentally by thermodynamic calculations and petrographic evidence. The reactions presented are those that may be characteristic of a silica-rich environment where jadeitic pyroxene forms within the metagraywackes. The albite \rightarrow jadeite + quartz reaction is from the experimental work of Birch and LeComte (1960), and the dashed line representing jadeitic pyroxene + quartz is inferred from petrographic evidence (Coleman, 1965). For the reaction analcite + quartz \rightarrow albite + H₂O, the experimental work of Hemley as presented at the Geological Society of America meetings (Hemley, 1966) and Campbell and Fyfe (1965) are combined to provide an estimate for the dashed line curve. The lower temperature shown for the reaction analcite + quartz \rightarrow albite + H₂O is from Hemley's unpublished data.

be estimated, and as pure jadeite + quartz does not exist, the maximum pressure is fixed by reaction (2). Segregations and veins containing the assemblage quartz + albite + aragonite are present within metagraywackes having quartz + jadeitic pyroxene + lawsonite + white mica assemblage. In the serpentinites, assuming contemporaneity of metamorphism, the presence of pure jadeite sets a lower limit with its breakdown curve (reaction (1), fig. 2).

The presence of albite in segregations and veins instead of quartz + pure jadeite in the blueschist facies indicates that the pressure-temperature conditions attained during metamorphism are geologically reasonable. Further experimental work on the effect of substitution in jadeitic pyroxenes may provide a more precise estimate of pressure-temperature conditions during metamorphism.

ACKNOWLEDGMENTS

We would like to thank some of our colleagues at the U.S. Geological Survey for assistance with this study: Margaret E. Hall, Washington, D.C., for her help with X-ray diffraction patterns and the refinements, Terry E. Clark, Menlo Park, California, for providing mineralogic data, and J. J. Papike, Washington, D. C., for helpful discussion during the preparation of the paper. Eugene H. Roseboom, Washington, D.C., and W. G. Ernst, University of California at Los Angeles, have improved our interpretations by their careful reviews. We are also indebted to Dr. George Switzer, U.S. National Museum, for providing the two analyzed samples from Clear Creek, New Idria, California.

REFERENCES

- Bailey, E. H., Irwin, W. P., and Jones, D. L., 1964, Franciscan and related rocks, and their significance in the geology of western California: California Div. Mines and Geology Bull. 183, 177p.
- Bearth, Peter, 1959, Über Eklogite, Glaukophanschiefer und metamorphe Pillowlaven: Schweizer. Mineralog. Petrog. Mitt., v. 39, p. 267-286.

1966, Zur mineralfaziellen Stellung der Glaukophengesteine der Westalpen: Schweizer Mineralog. Petrog. Mitt. v. 46, p. 13-23.

Birch, A. F., and LeComte, Paul, 1960, Temperature-pressure plane for albite composition: Am. Jour. Sci., v. 258, p. 209-217.

- Bleeck, A. W. G., 1907, Die Jadeitlagerstätten in Upper Burma: Zeitschr. prakt. Geologie, v. 15, p. 341-365.
- Bloxam, T. W., 1956, Jadeite-bearing metagraywackes in California: Am. Mineralogist, v. 41, p. 488-496.
- Campbell, A. S., and Fyfe, W. S., 1965, Analcime-albite equilibria: Am. Jour. Sci., v. 263, p. 807-816.
- Chesnokov, B. V., 1959, Rutile-bearing eclogites from the Shubino deposit in the South-ern Urals: Vysshikh Ucheb. Zavendenii Izv., Geologiya Razvedka no. 4, p. 124-136 (translated in Internat. Geology Rev., 1960, v. 2, p. 936-945).
- Chihara, Kazuya, 1960, Jadeite (Hisui) from Aomi, Kotaki district, Niigata prefecture: Niigata-Ken Bunkazai Inv. Rept. Spec. v. 6, p. 35-78.
- Clark, J. R., and Papike, J. J., 1966, Eclogitic pyroxenes, ordered with P2 symmetry: Science, v. 154, no. 3752, p. 1003-1004.
 Coleman, R. G., 1961, Jadeite deposits of the Clear Creek area, New Idria district, San Benito County, California: Jour. Petrology, v. 2, p. 209-247.
 - 1965, Composition of jadeitic pyroxene from the California metagraywackes, in Geol. Survey Research 1965: U.S. Geol. Survey Prof. Paper 525-C, p. C25-C34.
- 1967, Glaucophane schists from California and New Caledonia: Tectonophysics, v. 4, no. 4-6, p. 479-498. Coleman, R. G., and Lee, D. E., 1963, Glaucophane-bearing metamorphic rock types

of the Cazadero area, California: Jour. Petrology, v. 4, p. 260-301. Coleman, R. G., Lee, D. E., Beatty, L. B., and Brannock, W. W., 1965, Eclogites and

- eclogites-their differences and similarities: Geol. Soc. America Bull., v. 76, p. 483-508.
- Dobretsov, N. L., 1962, Miscibility limits and average composition of the jadeite pyroxenes: Akad. Nauk. SSSR Doklady, v. 146, p. 676-679. (translated in Acad. Sci. USSR Doklady, Earth Sci. Sec., 1964, v. 146, p. 118-120.

- 1963, The mineralogy, petrography and genesis of ultrabasites, jadeites and albitites of the Borus range (West Sayan): Akad. Nauk SSSR, Sibirskoye Otde-leniye, Inst. Geologii i Geofiziki, Trudy. Novosibirsk, USSR, Materialy po genetich. i eksperiment. Mineralogii, no. 1, vyp. 15, p. 242-316. ______ 1964, Jadeite rocks as an indicator of high pressure in the earth's crust: In-

ternat. Geol. Cong., 22nd, New Delhi 1964, Sovetskikh Geologov. Doklady, Prob. 16, Petrographical formations and problems of petrogenesis, p. 137-150.

1966, Significance of the partial pressure of H_2O and CO_2 in metamorphic systems: Akad. Nauk. SSSR Doklady, v. 166, no. 6, p. 1425-1428 (translated in Acad. Sci. USSR Doklady, v. 166, p. 154-157.

- Dobretsov, N. L., and Ponomareva, L. G., 1965, The relative characteristics of Polar Ural and Balkhash jadeite rocks: Akad. Nauk SSSR, Sibirskoye Otdeleniye, Inst. Geologii i Geofiziki, Trudy, Novosibirsk, USSR; Materially po genetich i eksperiment. Mineralogii no. 3, vyp 31, p. 178-244.
- Dobretsov, N. L., Reverdatto, V. V., Sobolev, V. S., Sobolev, N. V., Ushakova, Ye. N., and Khlestov, V. V., 1966, Facies of regional metamorphism in the USSR: Acad. Sci., Siberian Div., Inst. Geology and Geophysics. (Explanatory text to the 1:7,500,000 map of metamorphic facies of the USSR) Published by Nauka, Sibirskoe Otdel. Novosibirsk.
- Ernst, W. G., and Seki, Y., 1967, Petrologic comparison of the Franciscan and Sanbagawa metamorphic terranes: Tectonophysics, v. 4, no. 4-6, p. 463-478.
- Evans, H. T. Jr., Appleman, D. E., and Handwerker, D. S., 1963, The least-squares refinement of crystal unit cells with powder diffraction data by an automatic computer indexing method [abs.]: Am. Cryst. Assoc. Ann. Mtg., Cambridge, Mass., Program and Abs., E-10, p. 42-43.
- Foshag, W. F., 1957, Mineralogical studies on Guatemalan jade: Smithsonian Misc. Coll., v. 135, no. 5, 60 p.
- Ginzburg, I. V., and Sidorenko, G. A., 1964, Some crystallochemical characteristics of pyroxenes determined from X-ray diffraction patterns: Mineralog. Muziya Akad. Nauk SSSR, no. 15, p. 81-107. (English translation, Geochem. Int. 1964, no. 3, p. 536-562.)
- Greenwood, H. J., 1961, The system NaAlSi₂O₆-H₂O-argon: Total pressure and water pressure in metamorphism: Jour. Geophys. Research, v. 66, p. 3923-3946.
- Griggs, D. T., and Kennedy, G. C., 1956, A simple apparatus for high pressures and temperatures: Am. Jour. Sci., v. 253, p. 722-735.
- Hemley, J. J., 1966, Stability limit of analcite-quartz at 1000 bars total pressure [abs.]: Geol. Soc. America Spec. Paper 87, p. 78.
- Iwao, Shuichi, 1953, Albitite and associated jadeite rocks from Kotaki district, Japan; a study in ceramic raw material: Japan Geol. Survey Rept. 153, 25 p.
- Iwasaki, Masao, 1960, Clinopyroxene intermediate between jadeite and aegirin from Suberi-dani, Tokusima Prefecture, Japan: Geol. Soc. Japan Jour., v. 66, no. 776, p. 334-340.
- Kelly, K. K., Todd, S. S., Orr, R. L., King, E. G., and Bonnickson, K. R., 1953, Thermodynamic properties of sodium-aluminum and potassium-aluminum silicates: U.S. Bur. Mines Rept. Inv. 4955, 21 p.
- Kushiro, I., 1965, Clinopyroxene solid solutions at high pressures, *in* Annual Rept., Director of the Geophysical Lab: Carnegie Inst. Washington Year Book 64, p. 112-117.
- Lacroix, Alfred, 1930, La jadeite de Birmanic-les roches qu'elle constitute ou qui l'accompagnent; composition et origin: Soc. Française Minéralogie Bull., v. 53, p. 216-254.
- Lefèvre, R., and Michard, A., 1965, La jadeite dans le métamorphisme alpin, à propos des gisements de type nouveau, de la bande d'Acceglio (Alpes cottiennes, Italie) [Jadeite in the Alpine metamorphism—new type deposits in the Acceglio strip (Italian Alps)]: Soc. Française Minéralogie Cristallographie Bull., v. 88, p. 664-677.
- Lorenzoni, S., 1963, Jadeite-gastaldite-bearing metagraywackes in the massif of Ambin (Cottian Alps): Ricerca Sci., pt. 2, anno 33, Rend., sez. A: Abiologica, v. 3, no. 8, p. 1059-1066.
- Morkovkina, V. F., 1960, Jadeite rocks in the ultrabasic rocks of the Polar Urals: Akad. Nauk SSSR. Izv. Ser. Geol., no. 4, p. 103-108.
- Moskaleva, V. N., 1962, Mineralogy of jadeitites from the Lake Balkhash region: Vsesoiuzonoe mineralogicheskoe obshchestvo zapiski, chast 91, v. 1, p. 38-49.
- Prewitt, C. T., and Burnham, C. W., 1966, The crystal structure of jadeite, NaAlSi₂O₆: Am. Mineralogist, v. 51, p. 956-975.
- Robertson, E. C., Birch, A. F., and MacDonald, G. J. F., 1957, Experimental determination of jadeite stability relations to 25,000 bars: Am. Jour. Sci., v. 255, p. 115-137.
- Roever, W. P. de, 1955, Genesis of jadeite by low-grade metamorphism: Am. Jour. Sci., v. 253, p. 283-298.

Schüller, Arno, 1961, Shichangit, ein Epi-Metaleukophyr-Pyroxenit (Plagioklas-Hornblende-Jadeitit) als Randfazies ehemaliger leukophyrischer Gänge in Serpentin und Gabbro: Uppsala Univ. Geol. Inst. Bull., v. 40, p. 429-453.

Seki, Yotaro, 1960, Jadeite in Sanbagawa crystalline schists of central Japan: Am. Jour. Sci., v. 258, p. 705-715.

Seki, Yotaro and Shido, F., 1959, Finding of jadeite from the Sanbagawa and Kamuikotan metamorphic belts, Japan: Japan Acad. Proc., v. 35, no. 3, p. 137-138.

Thompson, J. B., Jr., 1947, Role of aluminum in rock-forming silicates [abs.]: Geol. Soc. America Bull., v. 58, p. 1232.

Warren, B. E., and Bragg, W. L., 1928, The structure of diopside, CaMg (SiO₃) 2: Zeitschr. Kristallographie, v. 69, p. 168-193.

Yoder, H. S., Jr., 1950, The jadeite problem; Pts. I and II: Am. Jour. Sci. v. 248, p. 225-248, 312-334.

- 1954, Zeolites, in Annual Rept., Director of the Geophysical Lab.: Carnegie Inst., Washington Year Book, p. 121-122.

NOTE ADDED IN PROOF

Since this paper went to press several other papers related to blueschist facies pyroxenes have appeared in print. Although the results reported are in general accord with the conclusions presented here, these references are added for the reader's convenience.

Newton, R. C., and Smith, J. V., 1967, Investigations concerning the breakdown of albite at depth in the earth: Jour. Geology, v. 75, p. 268-286. Essene, E. J., and Fyfe, W. S., 1967, Omphacite in Californian rocks: Contr. Mineralogy

Petrology, [Beitr. Mineralogie Petrologie], v. 15, p. 1-23. McBirney, A., Aoki, K., and Bass, M. N., 1967, Eclogites and jadeite from the Motagua

fault zone, Guatemala: Am. Mineralogist v. 52, p. 908-918.